Tech Nation 2017

Closed 2016-11-16 Start date: End date: 2016-12-06 Live: 21 days Questions: 22 Partial completes: 7 (23.3%) 0 (0%) Screened out: Reached end: 23 (76.7%) Total responded:

Filter

Responded

2. Southampton

Remaining respondents: 30 (100%)



Welcome to Tech Nation 2017!

Tech Nation is the most comprehensive guide to the UK's digital tech ecosystem.

We know that ecosystems are driven by people like you and you are what make companies and communities thrive. This is why we want to hear directly from you. Specifically about your ecosystem; what's great, what's not so great, how could it be improved?

Whether you're part of a tech company or the local ecosystem (eg. accelerator, co-working space, university), we'd love to represent your views in Tech Nation 2017!

- One survey
- 10-20 questions (depending on your answers)
- 7 minutes (we've tested it)

Click here to start and be part of Tech Nation.

1. What is your role in the tech community?

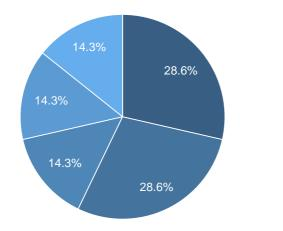
| Response | Total | % of responses | % |
|--|----------------------------|----------------|-----|
| Founder/CEO of a tech business | 11 | | 37% |
| Work in a tech business | 7 | | 23% |
| Other, please specify | 6 | | 20% |
| Academic/educator | 3 | | 10% |
| Service provider (Consulting, Accounting, Legal, etc.) | 2 | | 7% |
| Co-working space | 1 | | 3% |
| Investor | 0 | | 0% |
| Startup incubator or accelerator | 0 | | 0% |
| | ondents: 30 question: 0 | | |

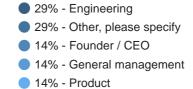
| 2. | 2. Where is your company/organisation headq | juartered? | |
|----|---|------------|--|
| | | | |
| | | | |
| | | | |
| | | | |
| | | | |
| | | | |
| | | | |
| | | | |
| | | | |
| | | | |
| | | | |
| | | | |
| | | | |
| | | | |
| | | | |
| | | | |
| | | | |
| | | | |
| | | | |
| | | | |
| | | | |
| | | | |
| | | | |
| | | | |
| | | | |
| | | | |
| | | | |
| | | | |
| | | | |
| | | | |
| | | | |
| | | | |
| | | | |
| | | | |
| | | | |
| | | | |

| Response | Total | % of responses | % |
|-----------------------|-------|----------------|------|
| Southampton | 30 | | 100% |
| Plymouth | 0 | | 0% |
| Colchester | 0 | | 0% |
| Swansea | 0 | | 0% |
| Birmingham | 0 | | 0% |
| Warrington | 0 | | 0% |
| Bolton | 0 | | 0% |
| Belfast | 0 | | 0% |
| Sefton | 0 | | 0% |
| Bournemouth & Poole | 0 | | 0% |
| Wirral | 0 | | 0% |
| Bradford | 0 | | 0% |
| Middlesbrough | 0 | | 0% |
| Brighton | 0 | | 0% |
| Nottingham | 0 | | 0% |
| Bristol & Bath | 0 | | 0% |
| Redruth | 0 | | 0% |
| Camborne | 0 | | 0% |
| South Gloucestershire | 0 | | 0% |
| Cambridge | 0 | | 0% |
| Stoke-on-Trent | 0 | | 0% |
| Cardiff | 0 | | 0% |
| Wakefield | 0 | | 0% |
| Coventry | 0 | | 0% |
| Worcester & Malvern | 0 | | 0% |
| Derby | 0 | | 0% |
| Lincoln | 0 | | 0% |
| Doncaster | 0 | | 0% |
| Oldham | 0 | | 0% |
| Dudley | 0 | | 0% |
| Other, please specify | 0 | | 0% |
| Dundee | 0 | | 0% |
| Oxford | 0 | | 0% |
| East Riding | 0 | | 0% |
| Reading & Bracknell | 0 | | 0% |
| Edinburgh | 0 | | 0% |
| Rotherham | 0 | | 0% |
| Exeter & Newton Abbot | 0 | | 0% |
| Sheffield | 0 | | 0% |
| Fife | 0 | | 0% |

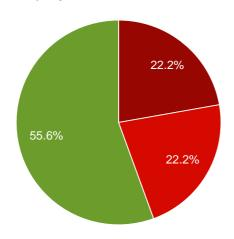
| South Lanarkshire | 0 | | | | | | 0% |
|---------------------|--|----|-----|-----|-----|-----|----|
| Glasgow | 0 | | | | | | 0% |
| Stockport | 0 | | | | | | 0% |
| Hull | 0 | | | | | | 0% |
| Sunderland | 0 | | | | | | 0% |
| Ipswich | 0 | | | | | | 0% |
| Truro | 0 | | | | | | 0% |
| Kingston-upon-Hull | 0 | | | | | | 0% |
| Wigan | 0 | | | | | | 0% |
| Kirklees | 0 | | | | | | 0% |
| Wolverhampton | 0 | | | | | | 0% |
| Leeds | 0 | | | | | | 0% |
| Barnsley | 0 | | | | | | 0% |
| Leicester | 0 | | | | | | 0% |
| Derry | 0 | | | | | | 0% |
| Liverpool | 0 | | | | | | 0% |
| Loughborough | 0 | | | | | | 0% |
| London | 0 | | | | | | 0% |
| Newport | 0 | | | | | | 0% |
| Manchester | 0 | | | | | | 0% |
| Peterborough | 0 | | | | | | 0% |
| Durham | 0 | | | | | | 0% |
| York | 0 | | | | | | 0% |
| Newcastle-upon-Tyne | 0 | | | | | | 0% |
| Aberdeen | 0 | | | | | | 0% |
| Norwich | 0 | | | | | | 0% |
| | Total respondents: 30 Skipped question: 0 | 0% | 20% | 40% | 60% | 80% | |

3. What is your current role?





4. When was your company founded?



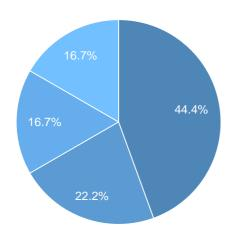
22% - Less than two years ago

● 22% - 2 – 4 years ago

56% - Five or more years ago

n=18

5. How many employees does your company have?

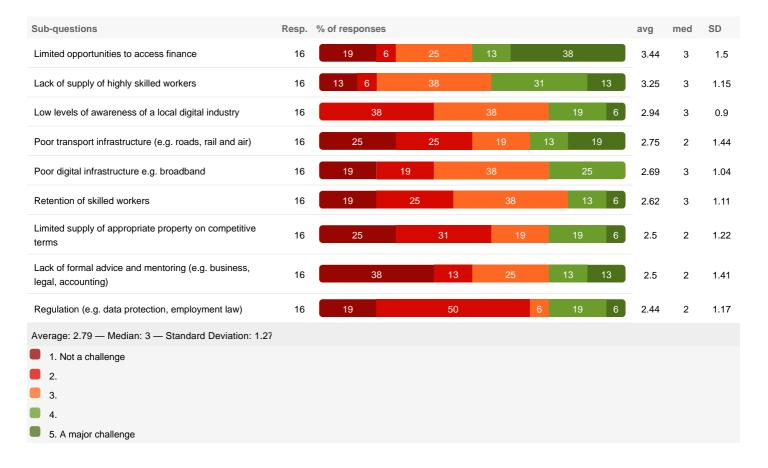


44% - 1 - 10

22% - Over 100

17% - 11 - 2017% - 21 - 50

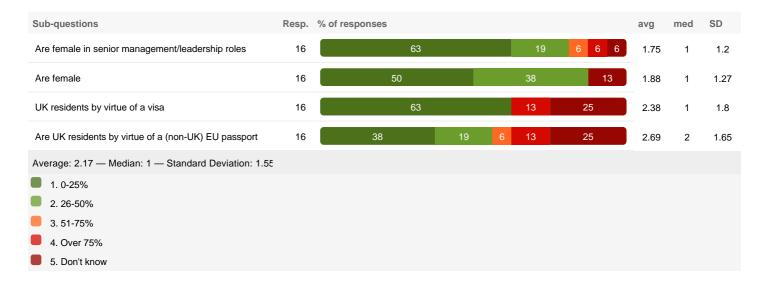
6. How much of a challenge are the following to your company?



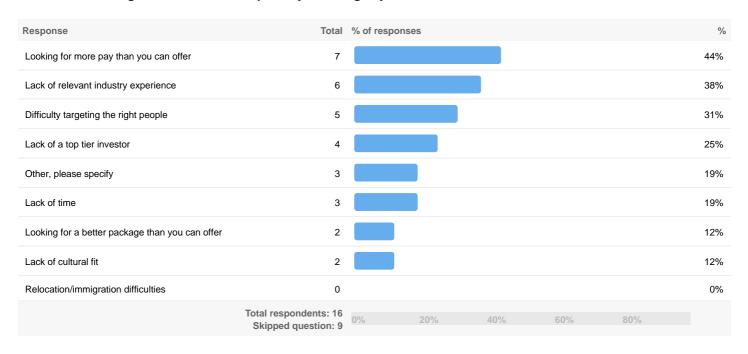
7. To what extent are the following challenges for tech companies in your area?



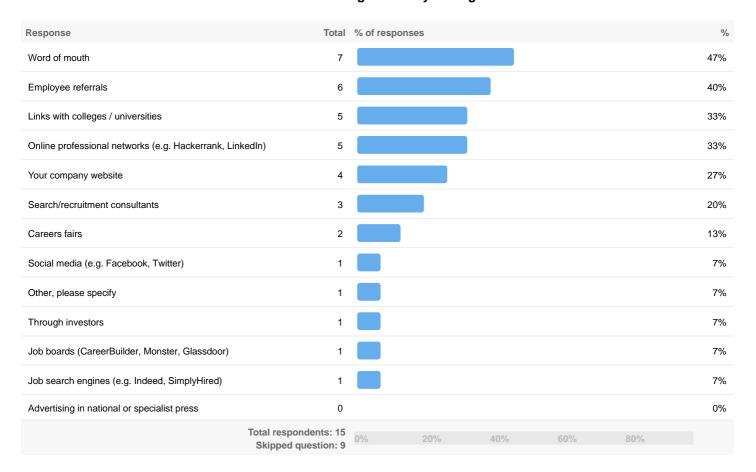
8. Approximately what percentage of the employees in your company



9. When recruiting talent what are the primary challenges you face?



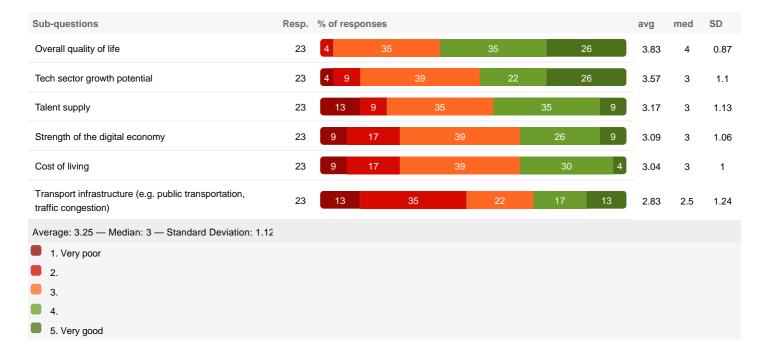
10. Which are the most effective methods for attracting talent to your organisation?



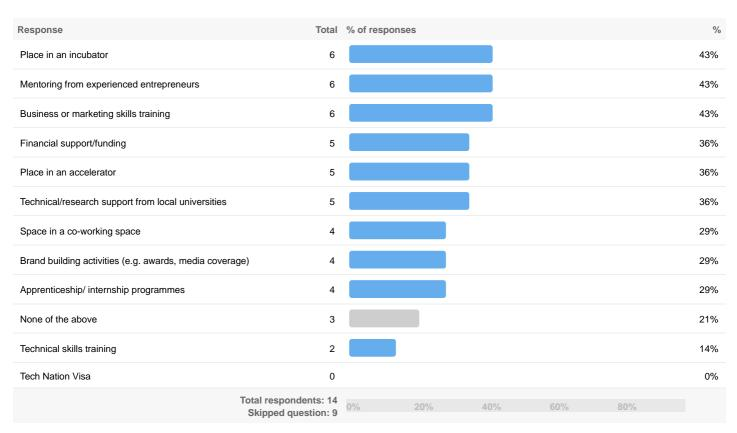
12. How long do staff tend to stay with your company?



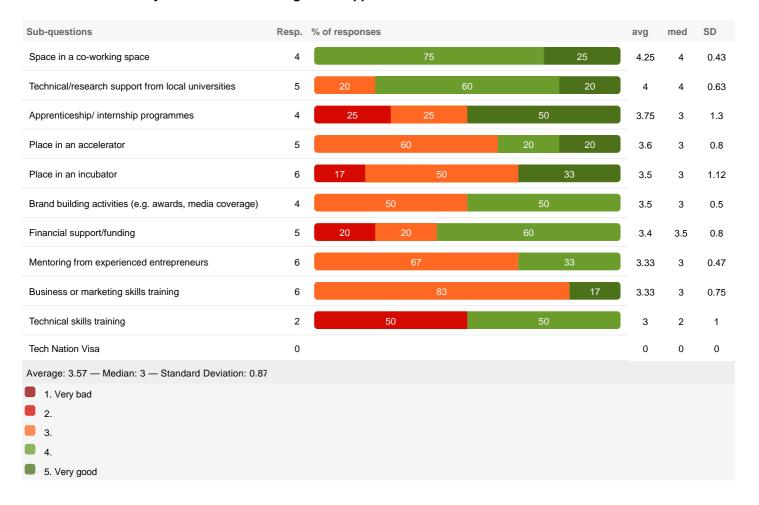
13. How would you rate your local area on the following?



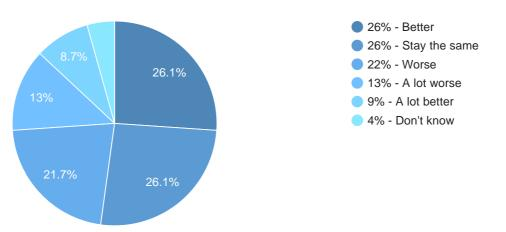
14. Has your company ever taken advantage of any of the following support locally?



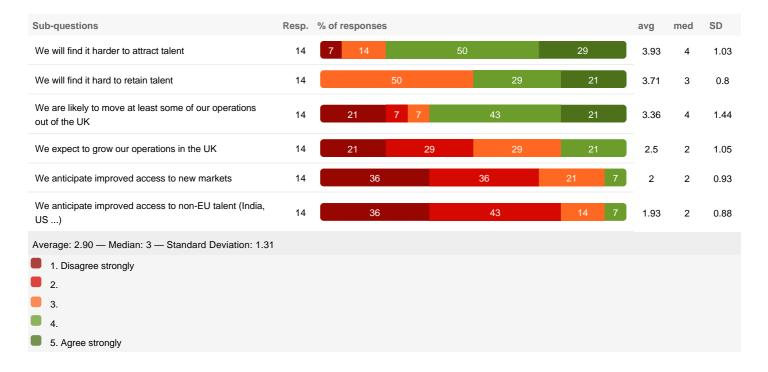
15. How useful have you found the following local support?



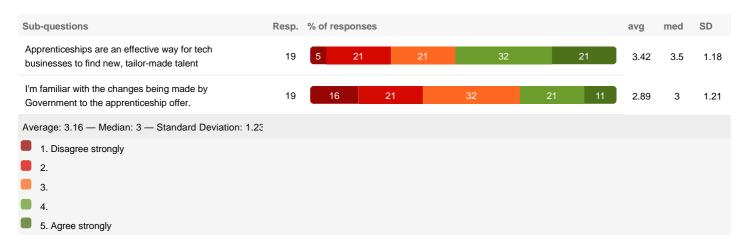
16. Over the next twelve months do you think the business environment for UK tech businesses will get better, get worse, or stay the same?



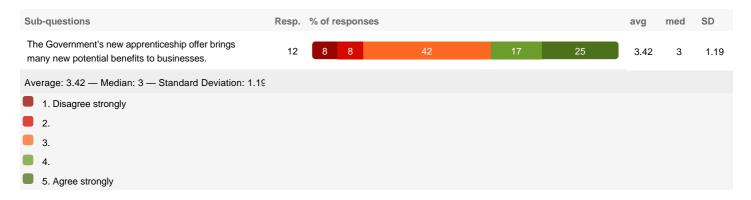
17. As a result of Brexit, to what extent do you agree or disagree with the following?



18. To what extent do you agree or disagree with the following statements?



19. To what extent do you agree or disagree with the following statements?



20. Does your organisation currently offer apprenticeships?

