# Tech Nation 2017

Closed 2016-11-16 Start date: End date: 2016-12-06 Live: 21 days Questions: 22 Partial completes: 5 (11.6%) 0 (0%) Screened out: Reached end: 38 (88.4%) Total responded:

# Filter

#### Responded

2. Sunderland

Remaining respondents: 43 (100%)



#### Welcome to Tech Nation 2017!

Tech Nation is the most comprehensive guide to the UK's digital tech ecosystem.

We know that ecosystems are driven by people like you and you are what make companies and communities thrive. This is why we want to hear directly from you. Specifically about your ecosystem; what's great, what's not so great, how could it be improved?

Whether you're part of a tech company or the local ecosystem (eg. accelerator, co-working space, university), we'd love to represent your views in Tech Nation 2017!

- One survey
- 10-20 questions (depending on your answers)
- 7 minutes (we've tested it)

Click here to start and be part of Tech Nation.

#### 1. What is your role in the tech community?

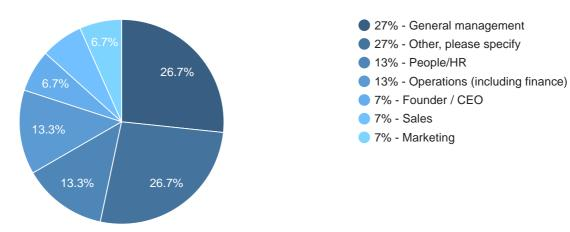
Response	Total	% of responses	3				%
Founder/CEO of a tech business	19						44%
Work in a tech business	16						37%
Service provider (Consulting, Accounting, Legal, etc.)	3						7%
Other, please specify	3						7%
Startup incubator or accelerator	1						2%
Academic/educator	1						2%
Investor	0						0%
Co-working space	0						0%
Т	otal respondents: 43 Skipped question: 0		20%	40%	60%	80%	

2.	Where is your company/organisation headquartered?	

Response	Total	% of responses	%
Sunderland	43		100%
Other, please specify	0		0%
Wakefield	0		0%
Sheffield	0		0%
Birmingham	0		0%
Lincoln	0		0%
Bolton	0		0%
Reading & Bracknell	0		0%
Bournemouth & Poole	0		0%
Stockport	0		0%
Bradford	0		0%
Worcester & Malvern	0		0%
Brighton	0		0%
Oldham	0		0%
Bristol & Bath	0		0%
Oxford	0		0%
Camborne	0		0%
Rotherham	0		0%
Cambridge	0		0%
South Lanarkshire	0		0%
Cardiff	0		0%
Swansea	0		0%
Coventry	0		0%
Wirral	0		0%
Derby	0		0%
Colchester	0		0%
Doncaster	0		0%
Middlesbrough	0		0%
Dudley	0		0%
Warrington	0		0%
Dundee	0		0%
Nottingham	0		0%
East Riding	0		0%
Plymouth	0		0%
Edinburgh	0		0%
Redruth	0		0%
Exeter & Newton Abbot	0		0%
Sefton	0		0%
Fife	0		0%
South Gloucestershire	0		0%

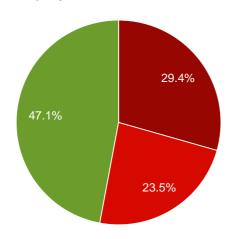
Glasgow	0						0%
Southampton	0						0%
Hull	0						0%
Belfast	0						0%
Stoke-on-Trent	0						0%
Ipswich	0						0%
Truro	0						0%
Kingston-upon-Hull	0						0%
Wigan	0						0%
Kirklees	0						0%
Wolverhampton	0						0%
Leeds	0						0%
Barnsley	0						0%
Leicester	0						0%
Derry	0						0%
Liverpool	0						0%
Loughborough	0						0%
London	0						0%
Newport	0						0%
Manchester	0						0%
Peterborough	0						0%
Durham	0						0%
York	0						0%
Newcastle-upon-Tyne	0						0%
Aberdeen	0						0%
Norwich	0						0%
	Total respondents: 43 Skipped question: 0	0%	20%	40%	60%	80%	

# 3. What is your current role?



n=15

# 4. When was your company founded?



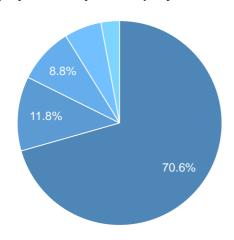
● 29% - Less than two years ago

● 24% - 2 – 4 years ago

47% - Five or more years ago

n=34

# 5. How many employees does your company have?



**71% - 1 - 10** 

12% - Over 100

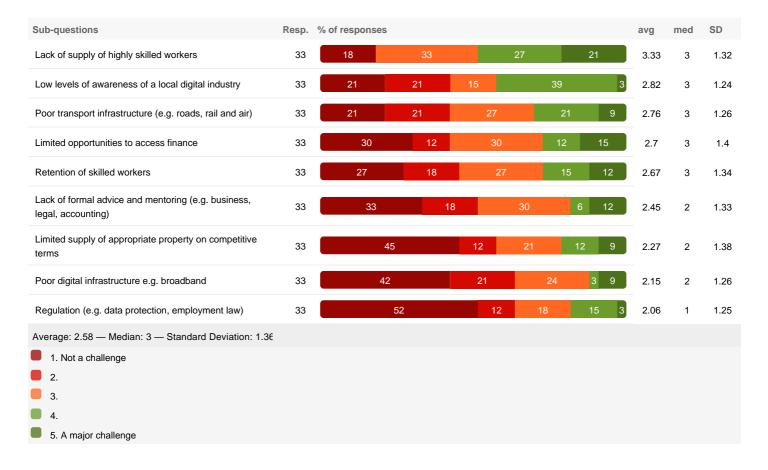
9% - 21 - 50

**6**% - 51 - 100

3% - 11 - 20

n=34

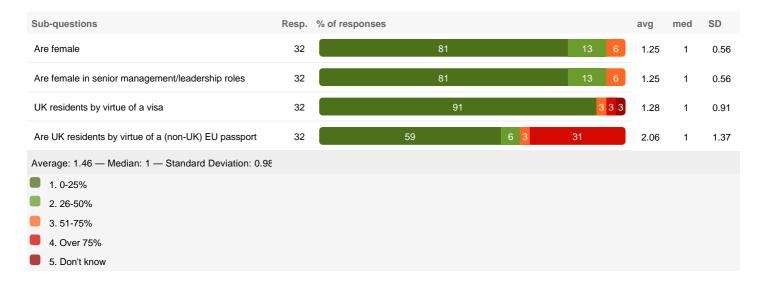
#### 6. How much of a challenge are the following to your company?



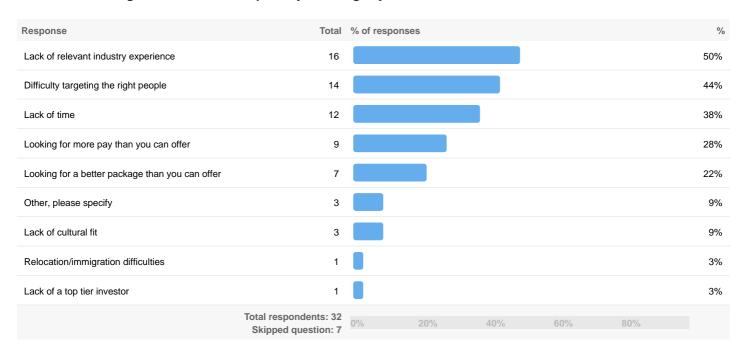
#### 7. To what extent are the following challenges for tech companies in your area?



#### 8. Approximately what percentage of the employees in your company ....



#### 9. When recruiting talent what are the primary challenges you face?



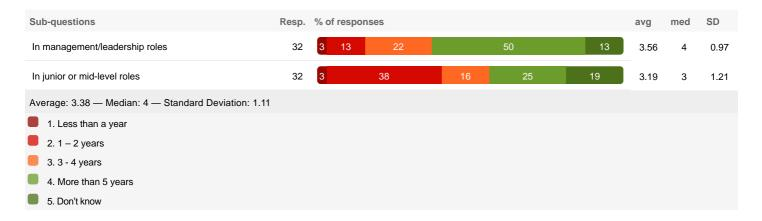
#### 10. Which are the most effective methods for attracting talent to your organisation?

Response	Total	% of responses				%
Word of mouth	10					31%
Links with colleges / universities	9					28%
Online professional networks (e.g. Hackerrank, Link	edln) 9					28%
Employee referrals	8					25%
Social media (e.g. Facebook, Twitter)	8					25%
Search/recruitment consultants	7					22%
Your company website	6					19%
Job search engines (e.g. Indeed, SimplyHired)	5					16%
Job boards (CareerBuilder, Monster, Glassdoor)	4					12%
Other, please specify	2					6%
Through investors	1					3%
Advertising in national or specialist press	1					3%
Careers fairs	1					3%
	Total respondents: 32 Skipped question: 7	0% 20%	6 40%	60%	80%	

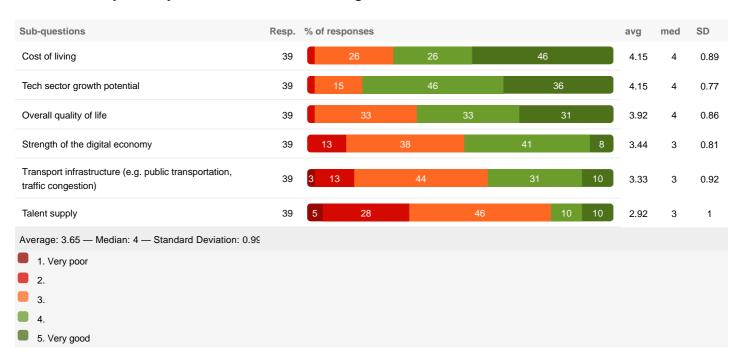
# 11. Do you offer any specific perks to motivate and retain employees (e.g. day off on birthday, free beer on Friday, a ping pong table, annual staff trip abroad)?



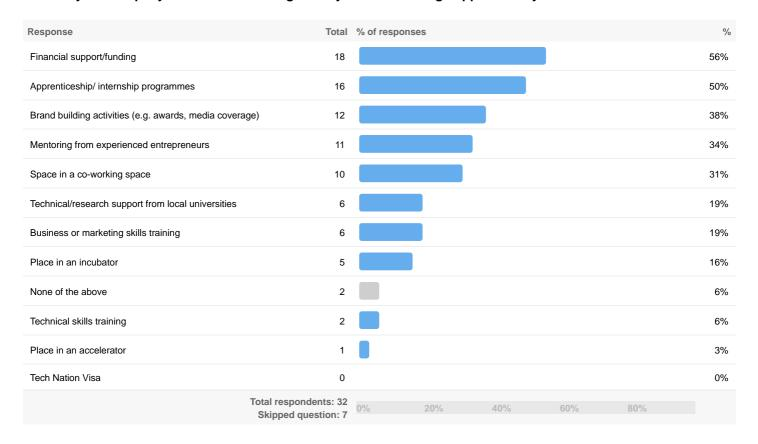
# 12. How long do staff tend to stay with your company?



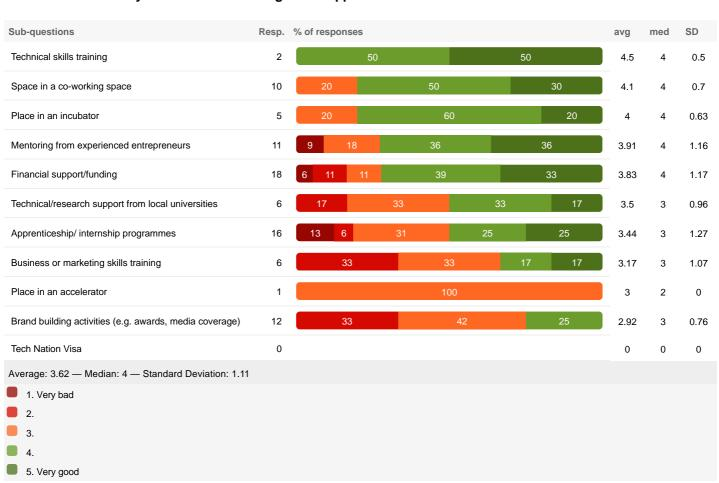
#### 13. How would you rate your local area on the following?



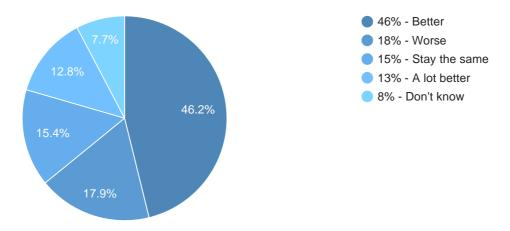
#### 14. Has your company ever taken advantage of any of the following support locally?



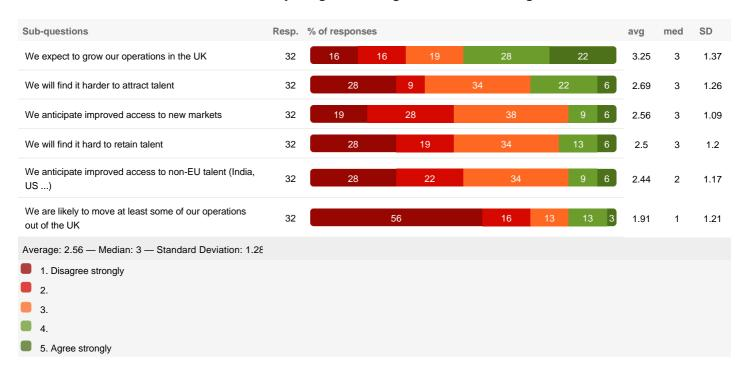
# 15. How useful have you found the following local support?



# 16. Over the next twelve months do you think the business environment for UK tech businesses will get better, get worse, or stay the same?



### 17. As a result of Brexit, to what extent do you agree or disagree with the following?



# 18. To what extent do you agree or disagree with the following statements?

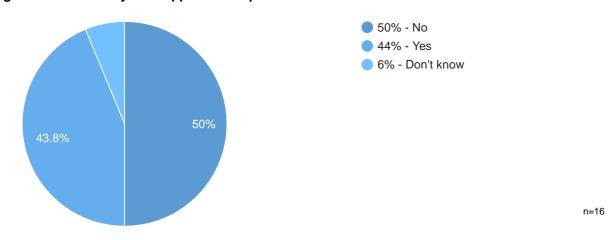


n=39

#### 19. To what extent do you agree or disagree with the following statements?



# 20. Does your organisation currently offer apprenticeships?



21. We appreciate you helping us with this survey. If you would like to receive the Tech Nation 2017 Report, please enter your email address below before submitting your survey, otherwise type 'REF'.

